## Global

THE CROSS-BORDER ECOMMERCE MARKET

BLACK FRIDAY/ CYBER MONDAY

2023



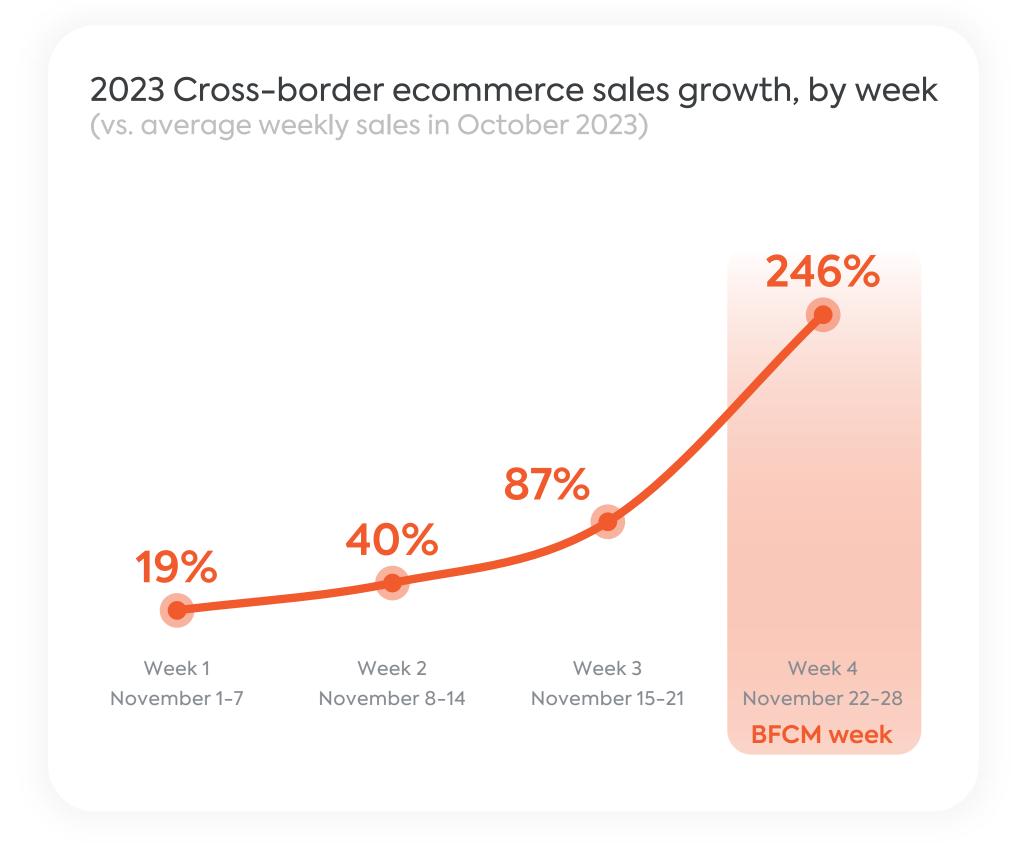
# OVERALL GLOBAL RESULTS: 2023 BFCM weekend was stronger than in 2022

Global-e saw an overall 53% YoY uplift in Black Friday-Cyber Monday weekend cross-border ecommerce sales.

### The BFCM Peak started earlier in 2023

Cross-border ecommerce shopping peaked throughout November, with an uptick in sales already beginning at the start of the month, earlier than the promotions and uptick started last year.

Promotions continued throughout the month, leading to a peak in trading over the Black Friday weekend. The ecommerce sales made via Global-e's platform in November almost doubled compared to October. This is significantly higher than the uptick for the same period last year, indicating shoppers' stronger focus on promotions.

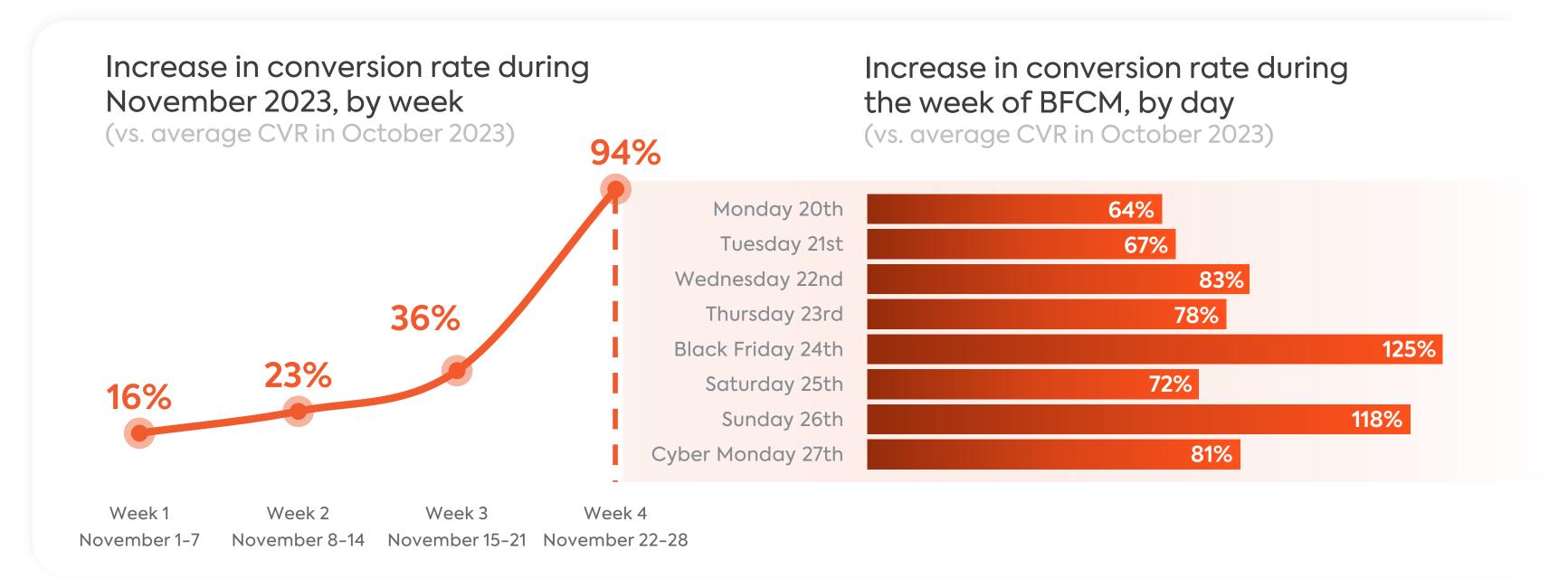




#### **CONSUMER BUYING INTENT**

Average conversion rate already started to increase in the first week of November. Conversion rates continued to climb in the second and the third week of the month, reaching almost 100% uplift, versus the average CVR in October, in the week of Black Friday/ Cyber Monday.

Conversion rate reached its peak on Black Friday itself, with a 125% increase compared to the average CVR in October.



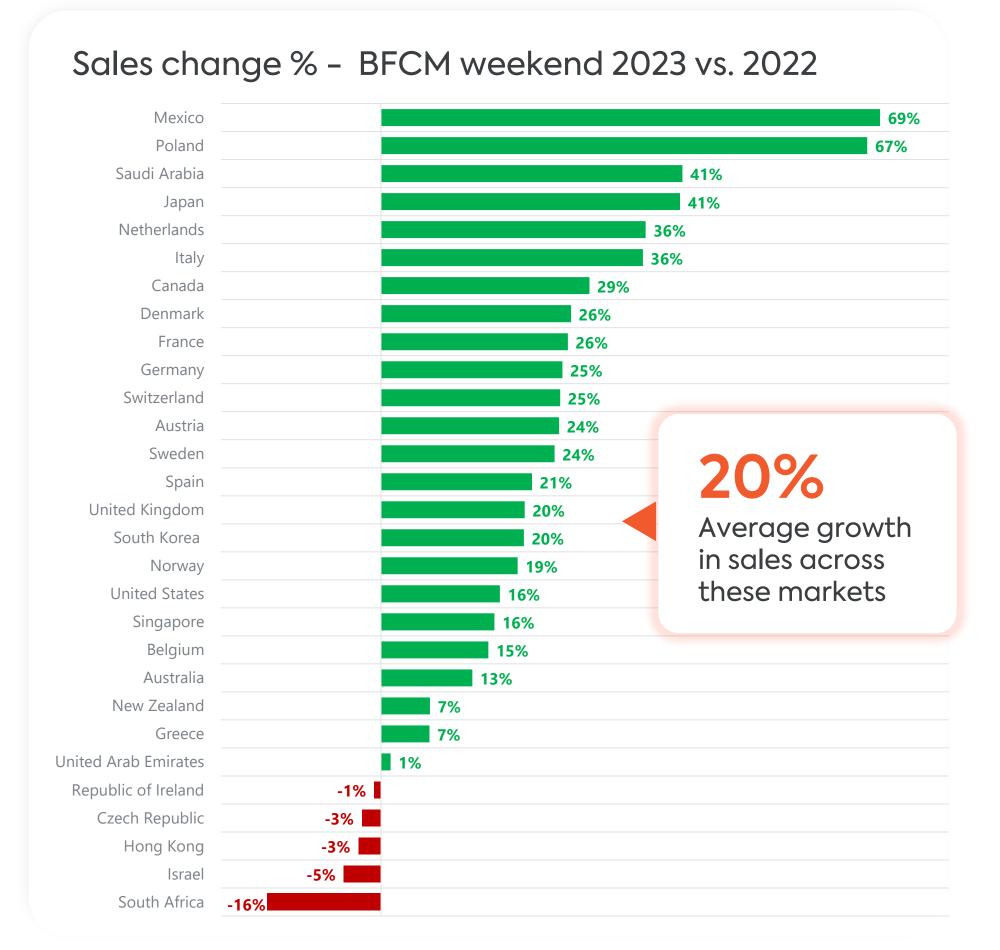


### IMPRESSIVE GROWTH ACROSS MERCHANTS/ LANES

Analyzing the BFCM weekend sales of merchants/lanes that have been trading with Global-e internationally for the two periods, we saw a 20% YoY increase in sales during the 2023 BFCM weekend versus the BFCM weekend in 2022.

### PEAK TRENDS IN DIFFERENT MARKETS

YoY increase in sales over the 2023 BFCM weekend was seen across many markets worldwide. Here is a breakdown of how key international markets preformed on Black Friday through Cyber Monday (inclusive) this year versus the same days last year, across merchants/ lanes that traded internationally with Global-e for the two periods.





Data: November 24-27, 2023 vs. November 25-28, 2022

#### **DISCLAIMER**

This marketing publication contains statements of facts, and any expectations, assumptions, and beliefs regarding future events and business performance should not be treated as guarantees of future performance and are subject to inherent risks, uncertainties, and changes in circumstances that are difficult to predict.

The statements reflect our views of data as of the date hereof and are subject to risks and uncertainties that could cause future results to differ materially from those expressed or implied in the statements. Factors that could cause actual results to differ materially from those expressed or implied in the statements include, but are not limited to, market conditions, competition, technological developments, regulatory changes, economic conditions, and other factors beyond our control. We undertake no obligation to update any statements to reflect events or circumstances after the date hereof or to reflect new information or the occurrence of unanticipated events, except as required by law. We cannot guarantee that the statements will prove to be actual results of future events and could differ materially from those reflected in such statements. Therefore, you should not rely on these statements as predictions of future events. We caution you that reliance on any forward-looking statements is at your own risk. You should carefully consider the risks and uncertainties described in this publication and other documents we file with relevant regulatory authorities before making any investment or business decisions based on the information contained herein.

This disclaimer is provided to inform readers that the information contained in this marketing publication may not be reliable or accurate for predicting future performance, and it is recommended to exercise caution and conduct further research and analysis before making any investment or business decisions.



